

GOVERNMENT OF KARNATAKA

DEPARTMENT OF HEALTH & FAMILY WELFARE

COVID-19

MEDIA BULLETIN

DATE: 17-06-2023

The first case of Corona Virus infection, which has caused a pandemic resulting in catastrophic health implications and human miseries throughout the globe, was detected in state on 08.03.2020. It was a case of international traveler returning to Bengaluru Urban.

A robust surveillance system with elaborate contingency plan is in place for limiting the spread of the disease.

In the fight against COVID-19 pandemic an effective intervention in the form of COVID vaccination has been implemented in Karnataka since January 16th 2021 as per Government of India operational guidelines.

The state is addressing the ongoing challenge of COVID 19 through the 5 pillars of Management i.e., "Test- Track- Treat- Vaccinate and Adherence to COVID Appropriate Behaviour".

1	Today's Discharges	3
2	Total Discharges	4048180
3	Today's Tests Conducted	4910
4	Total Tests Conducted	70999509
5	Today's Positives	9
6	Total Active Cases	31
7	Deaths Reported Today	0
8	Total Covid Deaths	40314
9	Total Positive Cases	4088567
10	Positivity Rate for the day	0.18%
11	Weekly Total Positivity Rate [#]	0.22%
12	Case Fatality Rate (CFR) for the day	0.00
13	Weekly Case Fatality Rate [#]	0.00

From 11-06-2023 to 17-06-2023

		CUMULATIVE						
SI. No	Intl Airport	No of Intl flights	No of passengers	Passenger tested	Result Recived	Positive Reports	Positive (June -2023)	Positive since 2020
1	Bengaluru	31	6832	143	124	0	5	3679
2	Mangaluru	4	679	16	0	0	0	678

	Particulars	Cumulative
Α	Total Passengers screened at Air ports	3066406
В	Total Passengers tested at Airports	90207





Source: CoWIN Portal district wise report								
	Day 882 (till 3:30 PM)	Cumulative (16.01.2021 to 17.06.2023)						
Achievement of HCW 1st dose	0	766654						
Achievement of HCW 2nd dose	0	767122						
Achievement of HCW Precaution Dose	0	545263						
Achievement of FLW 1st dose	0	946409						
Achievement of FLW 2nd dose	0	949625						
Achievement of FLW Precaution Dose	0	610753						
Achievement of 12-14 years 1st dose	0	2325349						
Achievement of 12-14 years 2nd dose	1	2150937						
Achievement of 15-17 years 1st dose	0	2816441						
Achievement of 15-17 years 2nd dose	0	2719861						
Achievement of 18-44 years 1st dose	1	29396884						
Achievement of 18-44 years 2nd dose	1	29576449						
Achievement of 44-59yrs 1st dose	0	11601264						
Achievement of 44-59yrs 2nd dose	0	11776649						
Achievement of above 60 years 1st dose	0	7321574						
Achievement of above 60 years 2nd dose	0	7450867						
Achievement of 18+ years Precaution Dose	2	6717048						
Achievement of 60+ years Precaution Dose	0	3711345						
Achievement of > 45 years 1st dose	0	18922838						
Achievement of > 45 years 2nd dose	0	19227516						
Total 1st dose administered	1	55174575						
Total 2nd dose administered	2	55391510						
Total Precaution Doses administered	2	11584409						
Total Achievement	5	122150494						
Severe AEFIs	0	2						
Serious AEFIs	0	23						

LABORATORY DATA

Test done details -16-06-2023							
Date	Rapid Antigen Detection Test	RT PCR & Other methods	Total Test				
Today	2035	2875	4910				
Cumulative Total (For 2023 till today)	531024	737937	1268961				
Cumulative Total (For 2022)	3165442	9977684	13143126				
Cumulative Total (For year 2021)	6954678	35436679	42391357				
Cumulative Total (for year 2020)	3726803	10469262	14196065				
Cumulative Total (Tilldate)	14377947	56621562	70999509				

	Genome Sequencing COVID -19 Variants identified till date.										
SI. No.	VoC/VoI		ch 2021- Dec- 2021 Jan-2022- Dec-2022 Jan-Apr-20		pr-2023	or-2023 May-23		Grand Total			
	vacyvai	VOC reported	% contribution	VOC reported	% contribution	VOC reported	% contribution	VOC reported	% contribution	VOC reported	% contribution
1	Alpha	156	3.50%		-	•		-		156	0.76%
2	Beta	8	0.20%		-					8	0.03%
3	Delta & its Sublineages	4027	90.70%	599	4.02%					4626	22.82%
4	Others (ETA/kappa/ pango)	184	4.10%	961	6.45%	147	20.60%	15	6.43%	1307	6.44%
5	Omicron of Which	66	1.50%	13319	89.50%	564	79.32%	218	93.56%	14167	69.91%
5a	BA 1.1.529	62	93.90.%	1809	13.58%	2	0.35%			1873	13.22%
5b	BA1	4	6.10%	132	0.99%	0	0.00%			136	0.95%
5с	BA2	-		9904	74.53%	16	2.83%			9922	70.03%
5d	BA3	-		19	0.14%	2	0.35%	2	0.91%	21	0.14%
5e	BA4			102	0.76%	0	0.00%			102	0.71%
5F	BA5		-	1132	8.49%		0.00%			1132	7.99%
	(i) XBB			221	1.65%	544	96.45%	216	99.08%	981	6.92%
	Total	4441		14879		711		233		20264	

^{*}Data received from SSU.









Programmatic Updates

Mental Health Counselling Data (held on 16.06.2023)

No of patients counselled	Cumulative No of patients counselled
0	2808460

1	Karnataka has operationalised State Control Room & District Control Room for real time monitoring, address COWIN portal issues, AEFI queries and media scanning.
02	"Corona Watch" Mobile AP-P- can be downloaded from https://covid19.karnataka.gov.inln this app you can see
	the spots visited by Positive Patients up to 14 days Prior to testing Positive. Also, it shows the nearest First
	Respondent Hospitals and Helpline numbers.
03	During the COVID-19 lockdown period, for assisting public on fever, cold, cough & respiratory
	Problems a unique helpline Number 14410 called "Apthamitra" has been started by Government of
	Karnataka. 210 lines have been reserved for receiving calls of COVID-19.
04	To know the Result of the Covid test using SRF ID, please followthe link-
	https://www.covidwar.karnataka.gov.in/service1

Appeal to Public: Any individual who has been in personal contact with COVID-19 infected person must remain in Home Isolation irrespective of having any symptoms or not. Also, should self-notify if symptomatic to nearest Government Hospital or free call "Aptamitra" Helpline 14410. Follow COVID appropriate behavior such as maintain personal hygiene, wear mask covering both nose and mouth, use tissue paper/handkerchief while coughing or sneezing, frequently wash hands with soap and water or use hand sanitizer, maintain social distance and avoid attending mass social gatherings etc.,

All the Guidelines and Advisories are available at State Health and Family Welfare Department Website:

https://karunadu.karnataka.gov.in/hfw/kannada/Pages/covid-19.aspx

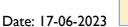
Govt. of Karnataka Official COVID-19 Information Website:

http://covid19.karnataka.gov.in

Date: 17-06-2023

COVID-19 Vaccination Program Information:

District wise COVID-19 vaccination coverage Cumulative till 17.06.2023, 3:30 PM (Source: District wise coverage in CoWIN Portal) District Achievement Health Care Worker Achievement Front Line Worker Achievement of 45+ years **Total Achievement** of 18+ years of 60+ years Total Doses SLNo 1st Dose 2nd Dos 1st Dose 2nd Dose BBMP Belagavi Mysore Bellary Tumkur Kalahurni Vijavapura Dakshina Kannada Dharwad Hassan Bagalkot Mandya Raichur Bangalore Urban Chitradurga Shimoga Bidar Davanagere Kolar Haveri Koppal Uttar Kannada Udupi Chikkahallanu Yaddir Bangalore Rural Ramanagara Chikamagalur Gadao Chamarajanaga Kodagu Total 2325349 2150937



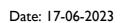




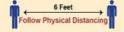




	Districtwise Abstract of COVID-19									
SI. No	District Name	Today's Positives	Total Positives	Today's Discharges	Total Discharges	Total Active Cases	Today's Reported Covid Deaths	Total Covid Deaths	Death due to Non- Covid reasons	
1	Bagalakote	0	41322	0	40953	0	0	369	0	
2	Ballari	0	117806	0	116011	0	0	1793	2	
3	Belagavi	0	101947	0	100938	1	0	1006	2	
4	Bengaluru Rural	1	80826	0	79909	3	0	914	0	
5	Bengaluru urban	3	1886833	2	1869819	13	0	17000	1	
6	Bidar	0	30117	0	29693	0	0	420	4	
7	Chamarajanagara	0	44473	0	43934	0	0	528	11	
8	Chikkaballapura	0	56263	0	55800	0	0	462	1	
9	Chikkamagaluru	0	58293	0	57886	0	0	407	0	
10	Chitradurga	0	46719	0	46477	0	0	242	0	
11	Dakshina Kannada	1	137326	0	135460	1	0	1855	10	
12	Davanagere	0	58510	0	57881	0	0	629	0	
13	Dharwada	0	86537	0	85116	0	0	1414	7	
14	Gadag	0	30727	0	30388	0	0	339	0	
15	Hassana	0	146021	0	144710	0	0	1309	2	
16	Haveri	0	27305	0	26628	1	0	676	0	
17	Kalaburagi	0	78024	0	77126	2	0	896	0	
18	Kodagu	3	50945	0	50587	3	0	354	1	
19	Kolara	0	64392	0	63725	0	0	667	0	
20	Koppala	0	41621	0	41076	0	0	545	0	
21	Mandya	0	102536	0	101823	1	0	712	0	
22	Mysuru	0	234535	0	231957	2	0	2576	0	
23	Raichuru	0	46496	1	46126	0	0	370	0	
24	Ramanagara	0	31352	0	31003	0	0	349	0	
25	Shivamogga	1	86308	0	85154	3	0	1150	1	
26	Tumakuru	0	160992	0	159767	0	0	1225	0	
27	Udupi	0	96512	0	95962	0	0	550	0	
28	Uttara Kannada	0	72331	0	71510	1	0	820	0	
26	Vijayanagar	0	149	0	149	0	0	0	0	
30	Vijayapura	0	41285	0	40762	0	0	523	0	
31	Yadagiri	0	30028	0	29817	0	0	211	0	
32	Others*	0	36	0	33	0	0	3	0	
	Total	9	4088567	3	4048180	31	0	40314	42	











Annexure – I

Today's Discharges						
Sl.No	District Name	Total	Patient Number*			
1	Bagalakote	0	0			
2	Ballari	0	0			
3	Belagavi	0	0			
4	Bengaluru Rural	0	0			
5	Bengaluru Urban	2	4145291 4145294			
6	Bidar	0	0			
7	Chamarajanagara	0	0			
8	Chikkaballapura	0	0			
9	Chikkamagaluru	0	0			
10	Chitradurga	0	0			
11	DakshinaKannada	0	0			
12	Davanagere	0	0			
13	Dharwada	0	0			
14	Gadag	0	0			
15	Hassana	0	0			
16	Haveri	0	0			
17	Kalaburagi	0	0			
18	Kodagu	0	0			
19	Kolara	0	0			
20	Koppala	0	0			
21	Mandya	0	0			
22	Mysuru	0	0			
23	Raichuru	1	4145297			
24	Ramanagara	0	0			
25	Shivamogga	0	0			
26	Tumakuru	0	0			
27	Udupi	0	0			
28	Uttara Kannada	0	0			
29	Vijayanagar	0	0			
30	Vijayapura	0	0			
31	Yadagiri	0	0			
	Total	3				

^{*} Patient numbers are State P Code

Annexure – 2

No COVID-19 Death reported today.



